

Oklahoma History Center

Social Story





I am going to the Oklahoma History Center today!

As I drove in, I saw the Oil and Gas Park and the 14 Flags Over Oklahoma outdoor exhibits.

When I see this sculpture of the two Apache warriors, I will know that I am here!

The entrance to the museum is just through those doors.






I will purchase tickets to the museum here. A map of the museum is available and will help me through the museum. I will receive a sticker to wear on my shirt while I am at the museum, and I may have to wait in line to buy my ticket.

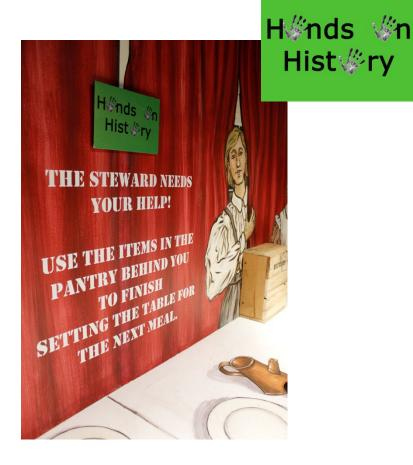


I might see a volunteer at the Oklahoma History Center. They wear a blue shirt and have a name tag. Staff will wear different types of work clothing, but they all have name badges. Anyone with a blue shirt or a name badge can help me.





I can use the elevators, or I can take the stairs. Galleries are on the first and third floors.






If I see a green sign, I know I can touch or play with these items. I will remember to be careful with anything I touch. I cannot touch if I see a red sign. Sometimes these signs might be very close to each other.

I will see these signs in all of the galleries.





Restrooms can be found at either end of every hallway on all three floors.

I can look for signs that might help direct me to places in the museum.



If I need a break or a quiet place, I can go to the library on the first floor.


I can sit there until I am ready explore more.





In the *Crossroads of Commerce* exhibit there is a large screen. As soon as I step through the doors, a man will appear on the screen and start talking. If I don't like the sounds, I can leave the gallery. There are four more large screens like this in the gallery.

The airplane area in this same gallery will let me experience the sights, sounds, and feeling of taking off!





There is a display in this gallery where I can see pipes and wooden parts of a theatre organ. I can press buttons to hear the sounds an organ makes. The sounds may be very loud. There will be many screens and sounds while I explore today that may be very loud. I will be respectful of others when exploring these sounds.

Noise-reducing headphones are available at the front desk if I need to not hear so many loud sounds.





I can find my way through the *Crossroads of Commerce* exhibit by looking for colored arrows on the floor.

This gallery has its own exit. I don't have to turn around and go out the way I came in!





The We Are Who We Were American Indian gallery is also on the first floor. Start by walking straight ahead where I see "Origins." I can turn right to the "Tribes" area, but that is meant to be the end of the exhibit.

Be sure to look for raised floors and watch my step!





The Noble Gallery has many places to explore and learn about early Oklahoma history. I will see exhibits about land runs, one-room school houses, ranches, farming, law and order, and many more!

There are fun places in this gallery where I can sit on a saddle and pretend to work on a chuck wagon.





There are areas in this gallery that have a raised floor. I will need to watch my step!

In this gallery, I will also find a pink kitchen and an exhibit about the musical Oklahoma!

This gallery has a lot of different paths to walk, but it's okay to choose my own way.





In the Kerr-McGee Gallery I will find exhibits about the steamboat *Heroine*, oil and gas, African American history, and Oklahomans who served in the military.



This fun game can be found in the military exhibit! I can pretend to fly a helicopter.

If someone else is playing the game, I will need to wait my turn.





In the military exhibit area, I will find something that looks like a trench (photo on the left). A trench is a deep hole in the ground soldiers hid in and fought from during World War I. I can look through the view finder and see other soldiers from across the field.

The golden driller in the oil and gas exhibit and is a smaller version of the real statue in Tulsa, Oklahoma!





I can go outside to see more exhibits, or just take a walk. There are picnic areas where I can eat my lunch if the weather is nice.

There are other areas in the building that I cannot go, such as the offices.



Some important rules to remember:

I will stay with my adult and follow directions. I will speak quietly, and I will not run.

I can visit the Museum Store before I go home so I can remember my trip to the Oklahoma History Center!